## SMALL STORAGE STOVES FROM BRUNNER



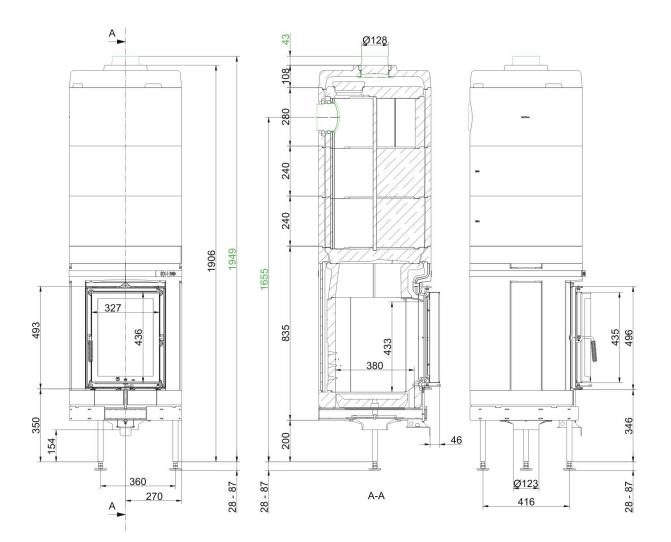
KSO 33 r

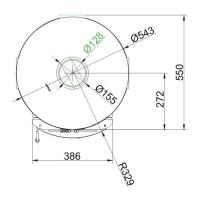
State: 2023-08-31



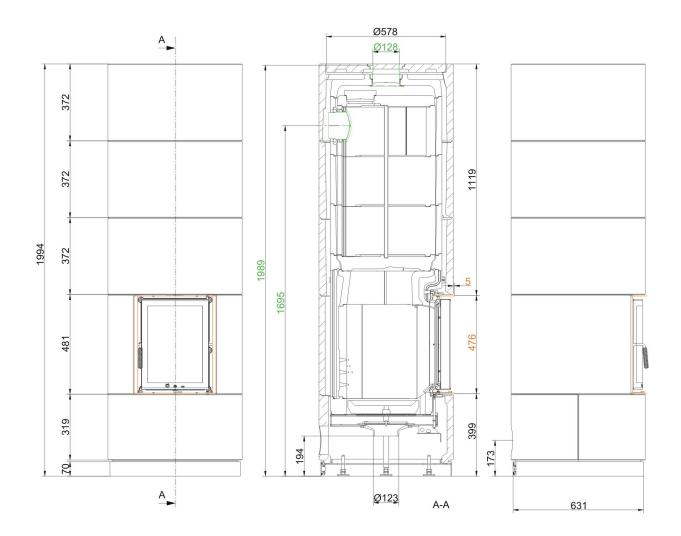


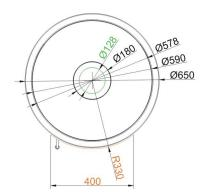
## Dimension sheets - KSO 33 r





....base unit





... thermal concrete with mounting frame

We suggest for CAD planning Palette CAD. Permanent updated drawings: www.brunner.de Frames/ flue gas outlet connection/ combustion air supply connection/ front variants/ support bearing are marked in color.

## Planning and installation - KSO 33 r

Tested according to		EN 15250
Data for functional demonstration		
Rated heat power	kW	1.7
Fire wood volume	kg/h	3.5
Combustion duration	h	2.2
Time of heat release <sup>1)</sup>	h	16.9
Combustion performance	kW	13.9
Flue gas mass flow	g/s	13.5
Flue gas temeperature	°C	161
Outlet temperature	°C	215
Max. exhaust gas temperature (NWL/safety test)	°C	210 / 280
Necessary supply pressure 2)	Pa	12
Total fuel load	kg	7.5
_oad of wood 1st/2nd combustion cycle	kg	4 / 3,5
Combustion air consumption	m³/h	38
Combustion air connection Ø	mm	125
Time until reaching max. surface temperature	h	4.6
Time to cool to 50% of max.surface temperature	h	11.4
Cladding components <sup>3)</sup>		
Foot print (W x D)	mm	Ø 650
Overall height	mm	1994
Minimal distances <sup>4)</sup>		
o mounting wall	cm	5
o combustible mounting wall	cm	10
o mounting floor	cm	0
rom top of fireplace to the ceiling	cm	40
From top of horizontal connecting piece to the ceiling	cm	20
Weight		
Fireplace / combustion chamber	kg	479
Cladding	kg	203
Meets requirement/limit values for:		
Allows multiple fireplaces on one chimney		yes

1) Time from firing star to reaching 25% of the maximum surface temperature against the room temperature

2) Damper flap recommended

3) Quality features of the cladding components in concrete look (fair-faced concrete class 2-3)

Dimensional tolerances of the casting mold parts

Straightness: +- 2 mm/m

Length/width/thickness: +- 2 mm

Squareness: +- 2 mm

Flatness: +- 2,5 mm

Surface to visible side

Textur: closed and largely uniform; repair areas with color changes and hairline cracks permissible.

Porosity: max. three holes with diameter <10 mm and depth <10 mm (reference area 100x100 mm).

Colour shade: uniform, large-area light/dark discolouration and cement haze permissible; no rust and dirt spots as well as different bulk layers.

<u>Note:</u> deviations in color tone (e.g. extension rings) can be adjusted by applying a glaze-like paint (our recommendation: DecoLasur Matt tinted in the colour shade Schiefer16, Caparol).

With the BRUNNER revision set (Art. No. 900300), touch-up work can be carried out on the cladding components.

4) Values determined with thermal concrete cladding

